



Dear Parents

Warm Greetings

Long summer break is the best part of school life. It provides time for rest and leisure. Vacations are of course a time for reinvigorate and revive. If these Vacations are used constructively through quality time with our children, reading, listening to music and meaningful conversation can be beneficial for the overall growth of the child.

The Holidays' Homework has been especially designed to strengthen the concepts and woven around the ongoing themes, Activities are planned in such a way that it would help the child build senses, enrich vocabulary, enhance creativity and thinking skills.



MORNING BLESSINGS

*Encourage your child to inculcate good habits like doing prayers and taking blessings of elders in the morning.

HEALTH & HYGINE

- *Exercise regularly and eat healthy fruits.
- * Take bath every day.
- *Brush your teeth twice a day.
- *Drink lots of water and juices.
- Learn to follow basic bathroom cleanliness standards like flush after every use, wash hands properly,etc.
- Teach your ward never to share personal objects like comb, toothbrush and towels.

MAKE YOUR CHILD INDEPENDENT

- > Taking selfcare while using washroom.
- \succ Buttoning and unbuttoning the shirt.
- > Switching off the fans/ lights etc. When not in use.
- > Put the toys and personal belongings back to the proper place after use.
- \succ Feeding the birds and animals around.
- > Taking care of pet(s) if any.
- \succ Watering the plants.

HAPPY FATHER'S DAY

Let the dad feel special as we celebrate Father's Day on June 18, 2023. Make refreshing Mango Drink using different ingredients and serve to your dad. Click the pictures while the little chef is at work.

HAPPY

Do the given work in 3 in 1 notebook

ENGLISH	 Write 'a' sound words. Sheet work- Identify and name the picture (to be pasted in 3 in 1 notebook)
HINDI	 Write letter प,ष,फ,ग,म, भ, ट, त, ठ,द, न, ढ Sheet work—Circle the correct व्यंजन (to be pasted in 3 in 1 notebook)
E.V. S	 Write Body parts (2pages) Paste the pictures of body parts in 3 in 1 notebook
MATHS	 Counting 1-100 (2pages) What comes after What comes before What comes between Write backward counting (30-1) 2 pages

CONVERSATION SKILLS

Encourage your child to converse in English and use the basic conversation skills

- Thank you for helping me!
- Shall we take a train ride.
- ✤ Let's play together.
- Can I go out to play with my friends.
- May I share my fruit/ lunch with my friends.
- Yeah! we enjoyed colouring/dancing/reciting rhymes.
- I need a pencil and an eraser.
- ✤ Can I share the seat with you.
- We should keep our surroundings neat and clean.
- Please give me the notebook.
- ✤ We must clean the school ground.
- My father drops me to school.
- My friend is absent today.
- I wish to play with my friends.



excu

Please

Chank

SORRY

WELCOME

CLASS - UKG Circle the correct व्यंजन DATE _____ NAME न च க 5 ड भ त H व त U 5 1 U Ъ म Б φ-


CLASS - UKG

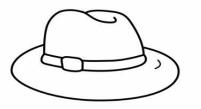
Identify the picture and write the name

DATE _____

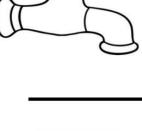
NAME_____




















Project work

Class UKG Rainbow and UKG Cloud

Roll no:	Work to be done
1- 10	2 sheets(earth) 2 crafty butterflies 1 3-D model of tree
11-20	2 sheets(tree) 2 crafty flowers 1 3-D model any animal
21-30	2 sheets(snails) 2 giraffe and 2 lion puppet 1 3-D model of tree
31-36	2 sheets(butterfly) 2 crafty snails 1 3-D model of step farming
37-40	2 sheets(flowers) 1 crafty bug and 1 elephant puppet 1 3-D model of germination of seed


Project work

Class UKG Sun and UKG Star

Rollno:	Work to be done
1 -4	2 crafty caterpillars
·	1 3D model of desert ecosystem
	Make a chart on save earth
5 - 8	2 puppets of monkey
	1 3-D model of bird
	Make a chart showing healthy conservation
	habits
9 - 12	1 puppet of cow and goat
	Make a chart on plant life cycle
	1 3-D model of factories (with smoke)
13 - 16	Make a chart showing conservation of wildlife
	(crafty)
	1 3-D model of food chain
	Make a chart on biodiversity loss
17 - 20	Make a chart on say no to soil pollution
	Make a chart on save the planet
	3D model showing afforestation /deforestation

Roll no:	Work to be done
21 - 24	2 3-D Model of logs
	Make a chart on germination of seeds
	2 dustbins (1 green,1 blue)
25 - 28	Make a chart on afforestation
	3-D model of earth
	2 crafty trees
29 - 32	Make a chart on deforestation
	Make a chart on life cycle of butterfly
	3-D model of solar panel
33 - 36	3-D Model of plants/creepers
	1 crafty foxes
	1 Crafty Windmill
37 - 40	3-D model of cars /cycles
	Make a chart on say no to polybags
	Make a poster on protect soil
L	





Decorate the earth using rangoli colours or glitter powder

