



Dear Parents

Warm Greetings

Long summer break is the best part of school life. It provides time for rest and leisure. Vacations are of course a time for reinvigorate and revive. If these Vacations are used constructively through quality time with our children, reading, listening to music and meaningful conversation can be beneficial for the overall growth of the child.

The Holidays Homework has been especially designed to strengthen the concepts and woven around the ongoing themes, Activities are planned in such a way that it would help the childbuild senses, enrich vocabulary, enhance creativity and thinking skills.



Encourage your child to inculcate good habits like doing prayers and taking blessings of elders in the morning.

HEALTH & HYGIENE

- * Exercise regularly and eat healthy fruits.
- * Take bath everyday.
- * Brush your teeth twice a day.
- Drink lots of water and juices.
- Learn to follow basic bathroom cleanliness standards like flush after every use, wash hands properly, etc.
- ❖ Teach your ward never to share personal objects like comb, toothbrush and towels.

MAKE YOUR CHILD INDEPENDENT

- > Taking selfcare while using washroom.
- > Buttoning and unbuttoning the shirt.
- > Switching off the fans/ lights etc. When not in use.
- > Put the toys and personal belongings back to the proper place after use.
- > Feeding the birds and animals around.
- > Taking care of pet(s) if any.
- > Watering the plants.

CONVERSATION SKILLS

Encourage your child to converse in English and use these basic conversation skills.

- 1. May I come in.
- 2. May I help you, mumma.
- 3. Give me a glass of water.
- 4. Let me play with my toys.
- 5. Let us go for a walk.
- 6. I am hungry/sleepy/tired.
- 7. I am coloring/writing/dancing/reading.
- 8. I am having my breakfast/lunch/dinner.
- 9. I wash my hands before eating.
- 10. I love to spend time with my family.

Mukand Lal Public School, Sarojini Colony, Yamuna Nagar

AFFILIATION NO:- 530294 SCHOOL CODE:- 40279

Website: www.mlpschool.edu.in Contact No:- 01732-250092, 257513

HOLIDAYS HOMEWORK

CLASS-LKG Session-2023-24

HOMEWORK GUIDELINES:

- · Help your child to finish the work neatly under your guidance
- Also assist them to recognize number 1-20, Alphabet A-Z, swars अ-अ:.
- Guide your child to color the pictures beautifully by following proper strokes in drawing notebook.

FUN WITH ALPHABET AND NUMBERS

Make Play dough Creation

Fun with sand/clay:

- Play with clay, Roll it, pat it and make letter L, T, H, I, E, F, Z,A and 1-5 using colorful clay.
- Provide sand and help your child to write L, T,H,I, E,F, Z,A and 1-5 in sand using index finger.



हिंदी हमारी मातृभाषा

• Help your child to revise swars अ- अ:.

E.V.S

REVISE-

- All about me
- Places and Safety

Activities to Enjoy:

Children need at least 60 min. of physical activities every day to keep themselves active & healthy so keep them active with swimming, yoga & dance.

عَارِ عَا

- **SOLO DANCE ACTIVITY:** Prepare your ward for the solo dance competition to be held in the month of July.
- FATHER'S DAY ACTIVITY:

"DAD: A SON'S FIRST HERO, A DAUGHTER'S FIRST LOVE".



Hey !It' s Father's Day on June18.

Plan a visit to old age home with your father .Share eatables with them to bring Smile on their face, seek their blessings on "FATHER'S DAY". Click pictures and send in class groups.

HELP MUMMA IN COOKING:

Cooking will help them explore their senses, listening to the instructions will help them to improve listening skills & memory. Tell them how food is important, about not to waste it and also help them to identify and learn the names of kitchen tools in English such as-Rolling Pin and Board, Spatula, Knife etc.



ROOM CLEANING RACE:

Get yourself a timer, sit back and let the kids do all the work. Ask them to put all the cushions back on the couch in 30 seconds and all the clothes on bed be folded in 10 minutes.

*Remember to have a reward ready for all the hard labour.

WATCH MOVIES:

Lazy afternoons can be turned interesting by watching movies. Here is a list of movies

- 1. The green chic
- 2. Finding Nemo
- 3. Simba

4. The toy story part -I

Popcorns and lemonade would be a great accompany.

LISTENING AND SPEAKING:

Listening, speaking and reading skills can be improved through books, so here is a list of story books for them to enrich their language.

. The state of the

- 1. How do dinosaurs go to school
- 2. Kindergarten Here I come



MEET THE NATURE

"FEEDING THE BIRDS IS ALSO A FORM OF PRAYER"

Be kind to nature and feed the tiny birds . A lovely way to help out our feathered friends. Make a beautiful bird feeder using waste material to provide them food and do not forgot to put a bowl of water. Also remind kids to keep refilling it.

• Make a homemade birdfeeder to feed the birds.

Teach them gardening:

As gardening brings children come closer to nature. Sow a seed, water it daily and see it growing.

Planting trees can be a great way to provide home to birds.



Summer is the perfect time for stargazing .Along with family, Enjoy watching night sky.

WRITING IS FUN:

To be done in 2 in 1 (pre-set) Notebook. Write Letter L,T, H,I,E,F,Z, A Number 1,2,3,4,5, and counting 1-5 in 2 in 1 notebook

ART AND CRAFT:

To be done as per the instructions given on the sheet.

PROJECT

ROLL NO.	PROJECT
1,2	2-D Parrot
3,4	2-D Crow
5,6	2-D Pigeon
7,8	3-D Peacock
9,10	2-D Sparrow
11,12	2-D Duck







PROJECT:

13,14	Model of noise pollution effecting
	birds
15,16	3-D MODEL Effect of Radiations on
	birds
17,18	3-DTrees
19,20	Chart "save birds" using water color
21,22	Nest by using twigs, dry leaves, jute
23,24	Crafty kites
25,26	Model of air pollution
,	'
27,28	Model of birds sanctuary
29,30,31	Model of deforestation
22.22.24	
32,33,34	Model of extinct birds
35,36,37	Colorful origami bird wall hanging
38,39	3-DModel of Water Pollution

Color the picture beautifully and decorate the bird with Ear bud impression

Roll no.-1-9





Decorate the bird with Pencil shavings.


Rollno.-19-27

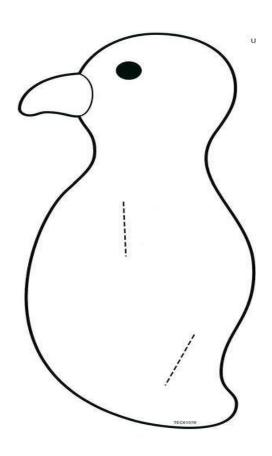


33

Decorate the bird accordingly

(Roll no.-28-37)





Colour the picture beautifully and paste the food grains in birds food.

Roll no. 1-9




Decorate the bird with colourful Bindis.

Rollno.-10-19



Colour the bird beautifully and decorate the nest with Dry leaves and Twigs.

Rollno.-20-27



Decorate the sheet with pulses

Roll no.-28-37

